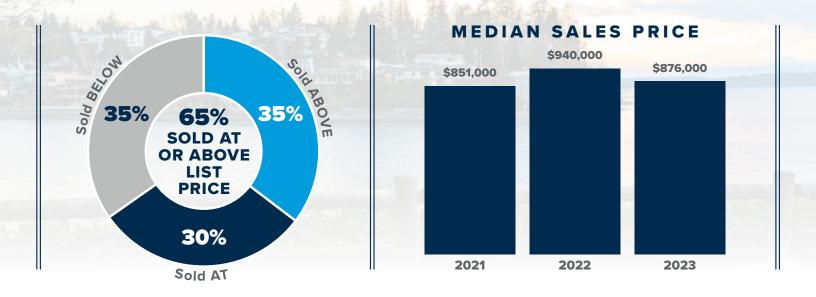
Seattle Metro



PUBLISHED JANUARY 2024

a review of single family residential real estate activity in 2023



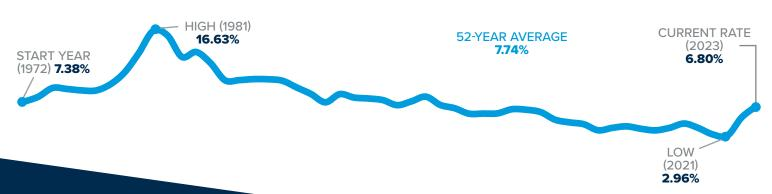


NEIGHBORHOOD SNAPSHOT

community	# sold	avg. \$ per sq ft	% sold at or above list price	% sold in first 10 days	median sale price	
West Seattle	1,099 🕕 -24%	\$496 🔱 -3%	70%	62%	\$780,000	U -5%
South Seattle	730 🔱 -22%	\$455 🔱 -6%	62%	51%	\$726,000	U -9%
Madison Park & Capitol Hill	718 🔱 -22%	\$628 🔱 -6%	58%	50%	\$1,035,000	U -8%
Queen Anne & Magnolia	504 🔱 -21%	\$619 🔱 -7%	56%	51%	\$1,263,000	U -10%
Ballard & Green Lake	1,694 🔱 -23%	\$545 🔱 -7%	66%	57%	\$885,000	U -8%
North Seattle	862 🚺 -29%	\$556 🔱 -5%	68%	65%	\$976,000	U -2%
Richmond Beach & Shoreline	349 🔱 -17%	\$486 🔱 -3%	64%	54%	\$830,000	U -5%
Lake Forest Park & Kenmore	369 🔱 -10%	\$448 🔱 -6%	72%	56%	\$840,000	U -6%
ALL SEATTLE	6,325 ()-23%	\$536 ()-6%	65%	57%	\$876,000	() -7%

Percent changes are year-over-year

HISTORICAL INTEREST RATES



seattle sales prices fell 70/ O YEAR-OVER-YEAR

to a median of \$876,000

57% OF OHOMES SOLD IN THE FIRST 10 DAYS ON MARKET

THERE WERE
8,085
new listings,
down 24%
from 2022



2023 YEAR IN REVIEW

Would you like the good news or the bad news? Bad: Overall home prices slid in the city by 7%. Good: 57% of all homes sold in the first 10 days and for 104% of list price. While we may have backed off of our head spinning pandemic list/sale percentages, we're still going strong. To us what this means is: if you're considering selling there is probably a buyer ready and waiting to make you an offer. It just won't be quite as lucrative as it might have been in 2022. It could be a lot worse given the high cost of money in 2023. Homeowners certainly came out ahead and Seattleites have our chronically low inventory and stable job market to thank for this!

We finished the year with sales down 23%, a figure made a lot less scary by the fact that listings were also down city wide by 24%. North Seattle east of I-5 saw the most stable prices, only losing 2% at a median price of \$976,000. Queen Anne/Magnolia lost 10%, closing out the year at \$1,263,000. It's also interesting to note that 65% of homes sold for list price or better. This means we have mostly well counseled homeowners with reasonable expectations of what the market will bear.

If you're in the market for a new home in 2024, Q1 is a great time! Inventory hasn't been this low since 2012. If the cost of money goes down—as many experts are predicting—and more people decide to purchase, it could get very competitive very quickly! Beat the rush!



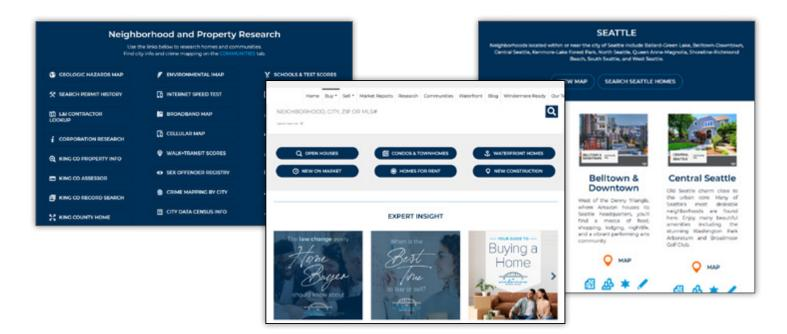
A savvy way to search

HOMES & STATS ONLINE



Looking for real-time information on today's real estate market? If so, your search is over! Visit **WindermereMl.com** to find all of the real estate resources you need in one convenient place.

- Market Reports. Closely track market trends as they emerge in your neighborhood. Reports are available for 21 market areas in the Seattle and Eastside region.
- Home Buying and Selling Advice. Search for homes, find useful buying tips, and discover how to best position your home for sale.
- Property and Neighborhoods
 Research. Find community profiles,
 video tours, and crime info plus
 research homes, neighborhoods,
 schools, maps, and county records.



Cover photo courtesy of Team RAREnorthwest and Baylee with Clarity NW Photography.

We earn the trust and loyalty of our brokers and clients by doing real estate exceptionally well. The leader in our market, we deliver client-focused service in an authentic, collaborative and transparent manner and with the unmatched knowledge and expertise that comes from decades of experience.

Centrally located on Mercer Island, our team of Realtors® serve Seattle, Mercer Island, and greater Eastside.

Our neighborhood and community engagement goes beyond being avid supporters of Island and regional organizations and events—we are active neighbors and volunteers who enjoy making a difference in our world.

