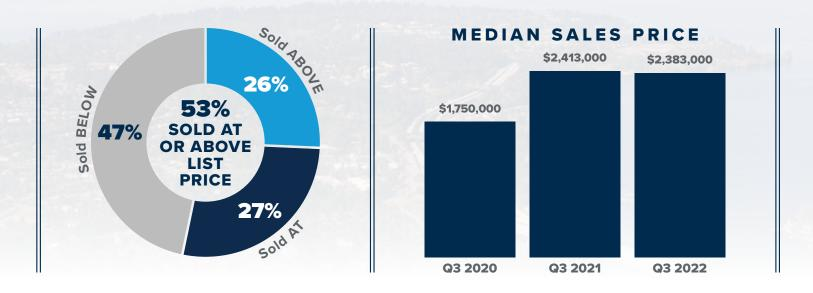


### **PUBLISHED OCTOBER 2022**

a quarterly report on single family residential real estate activity






### **NEIGHBORHOOD SNAPSHOT**

neighborhood	# sold	avg. \$ per sq ft	% sold at or above list price	% sold in first 10 days	median sale price
Northend	7	\$931	71%	<b>71</b> %	\$3,895,000
First Hill	4	\$831	25%	50%	\$2,994,000
East Seattle	1	\$657	100%	100%	\$1,899,000
Westside	6	\$758	33%	50%	\$3,030,000
Mercerdale	4	\$913	50%	50%	\$1,808,000
Mercerwood	3	\$822	0%	33%	\$1,977,000
Mid-Island	24	\$911	67%	58%	\$3,105,000
Eastside	2	\$804	50%	50%	\$3,915,000
MI Estates	0	-	-	-	-
The Lakes	1	\$874	100%	100%	\$2,775,000
Southend	10	\$918	40%	40%	\$3,109,000
ALL ISLAND	62 ()-46%	\$881 ()3%	53%	55%	\$2,383,000 1%

Percent changes are year-over-year



# mercer island sale prices fell -10/ -10/ YEAR-OVER-YEAR

**to a median of** \$2,383,000

53% OF OHOMES SOLD AT OR ABOVE THEIR LIST PRICE

THERE WERE
21%

fewer new
listings than in
Q3 last year



# 32022 market review

Given the broader local news, we might expect doom and gloom from Q3 stats—this expert sees lots of opportunity and much needed stabilization after the crazy COVID boom. While median prices have fallen 1% year over year, the average price per square foot is actually UP. What does this mean? Comparing a median with an average is always a little tricky, but this likely points to a slowdown in the sale of larger homes.

To me, the better signs of market predictability are the months supply of inventory for the quarter (about 6 weeks for both condos and single family) and the average days on market (18 for sf and 57 for condo). These are all relatively healthy benchmarks, even though they're markedly higher than in previous quarters. This is what's causing media to report doom and gloom: inventory is up sharply (there was ONE active listing at the end of Q4 2021 vs 44 at the end of Q3 2022) and pending sales are down (57 vs. 94 last year in the same time period). When you compare our current numbers to any time period outside of the last two years, we're faring very well!

The news of the day is interest rates. Heavy volatility in the markets and the administration's drive to stem inflation have caused many buyers to pull out of the market. If you're thinking you'll wait for lower rates AND lower prices, you might be dreaming—if rates come down next year as predicted it will likely spur activity on. Our best advice: THIS is the market you've been waiting for. As a buyer you have choice, time and negotiating power for the first time since 2018. Capitalize! Then, refinance later.



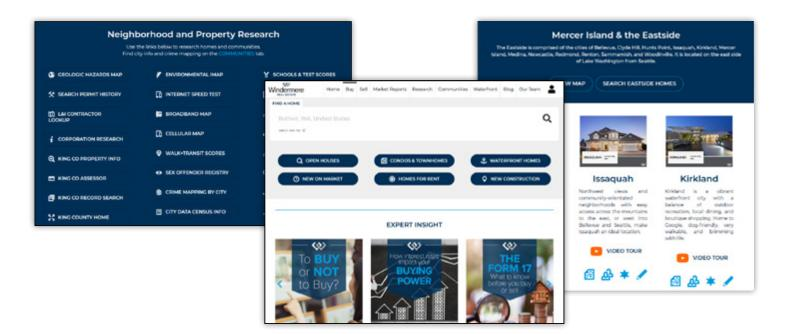
### A savvy way to search

## **HOMES & STATS ONLINE**



Looking for real-time information on today's real estate market? If so, your search is over! Visit **WindermereMl.com** to find all of the real estate resources you need in one convenient place.

- Market Reports. Closely track market trends as they emerge in your neighborhood. Reports are available for 21 market areas in the Seattle and Eastside region.
- Home Buying and Selling Advice. Search for homes, find useful buying tips, and discover how to best position your home for sale.
- Property and Neighborhoods
   Research. Find community profiles,
   video tours, and crime info plus
   research homes, neighborhoods,
   schools, maps, and county records.



### Windermere

# **MERCER ISLAND**

We earn the trust and loyalty of our brokers and clients by doing real estate exceptionally well. The leader in our market, we deliver client-focused service in an authentic, collaborative and transparent manner and with the unmatched knowledge and expertise that comes from decades of experience.

Centrally located on Mercer Island, our team of Realtors® serve Seattle, Mercer Island, and greater Eastside. Our neighborhood and community engagement goes beyond being avid supporters of Island and regional organizations and events—we are active neighbors and volunteers who enjoy making a difference in our world.

